## New Medicare-Medicaid Enrollees: The Transition to Medicaid Coverage Among Medicare Beneficiaries

March 11, 2013

Presentation to the Center for Excellence on Disability Research National Conference Carol V. Irvin • Rosemary Borck • Wilfredo Lim



#### **Medicare-Medicaid Enrollees**

- Approximately 9 million are dually eligible for Medicare and Medicaid coverage
- Little is known about new Medicare-Medicaid enrollees



#### **Two Research Questions**

- What are the basic characteristics of new Medicare-Medicaid enrollees?
- What are the common pathways to dual coverage?



# Identification of Study Population

Medicare enrollment records used to identify all Medicare-Medicaid enrollees in 2009

-Medicare Beneficiary Summary File

Medicare 5 percent sample provides a group of beneficiaries who never enroll in Medicaid

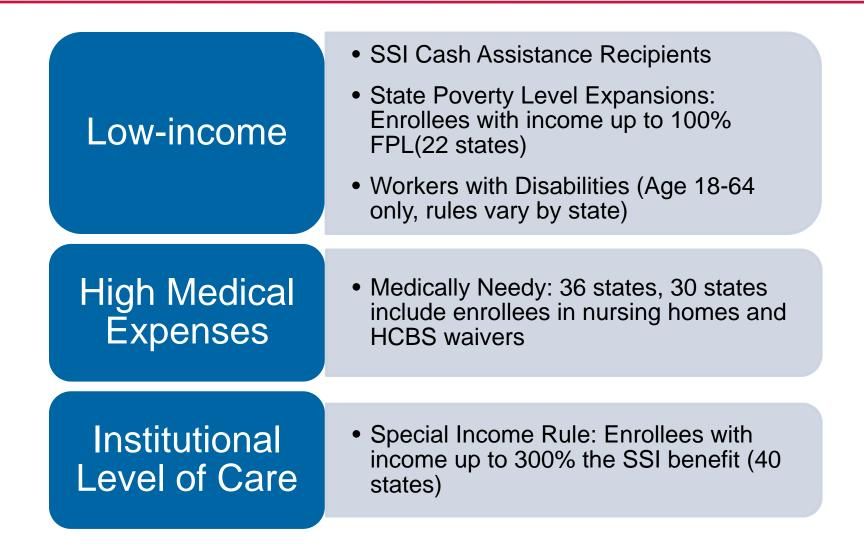


## Exclusions

#### Excluded

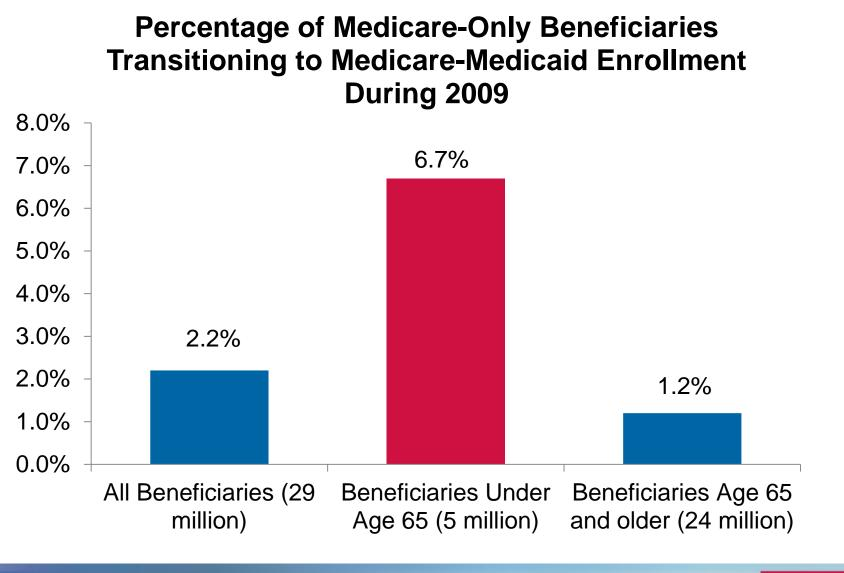
- -Beneficiaries under 21
- Managed care enrollees
- End-stage renal disease beneficiaries
- Together
  - Excluded about 30 percent of all Medicare beneficiaries in 2009

## **Relevant Pathways to Medicaid Eligibility**





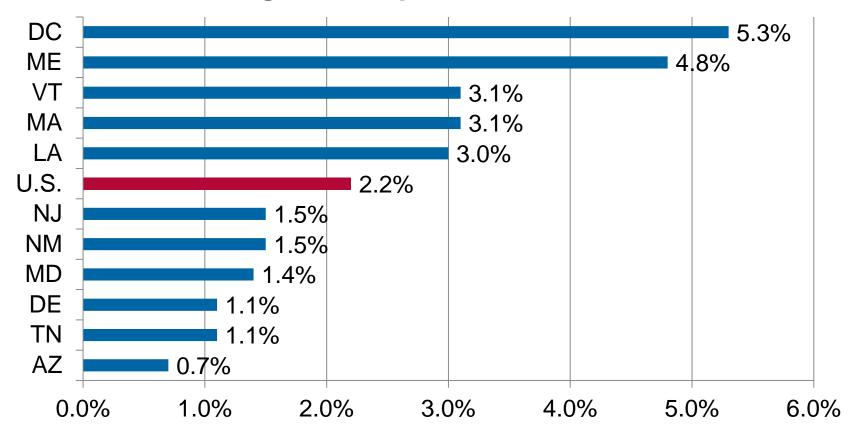
#### **Few Transition to Medicare-Medicaid Enrollment**





#### **Percentage Transitioning Varies Across States**

Percentage of Medicare-Only Beneficiaries Who Transitioned to Medicare-Medicaid Enrollment During 2009, Top and Bottom States



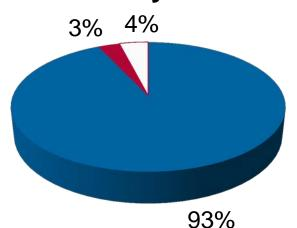


#### **New Medicare-Medicaid Enrollees**

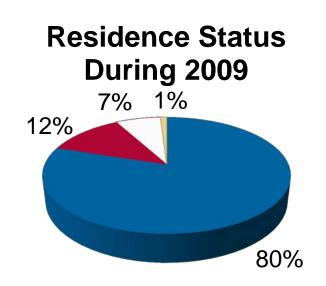


#### Most New Medicare-Medicaid Enrollees Live in the Community

#### Residence Status in January 2009



Community
Medicare SNF Stay
Other Nursing Home Stay

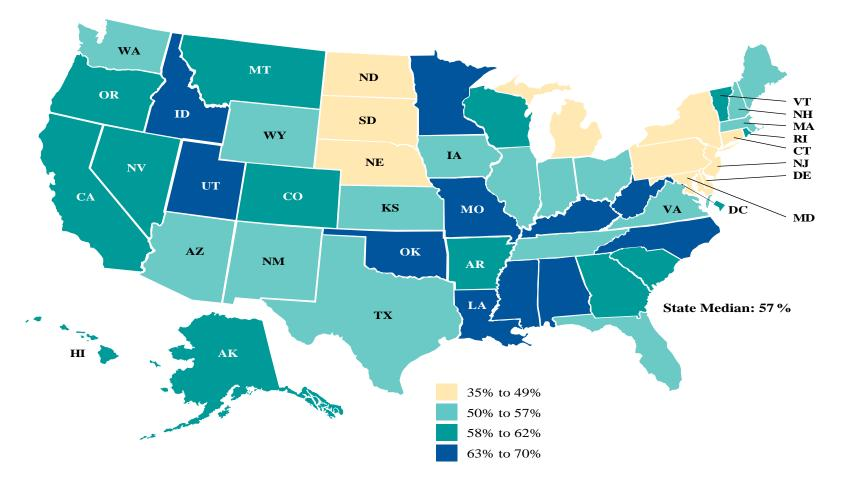


Community All Year
Community to Nursing Home
Nursing Home All Year
Nursing Home to Community

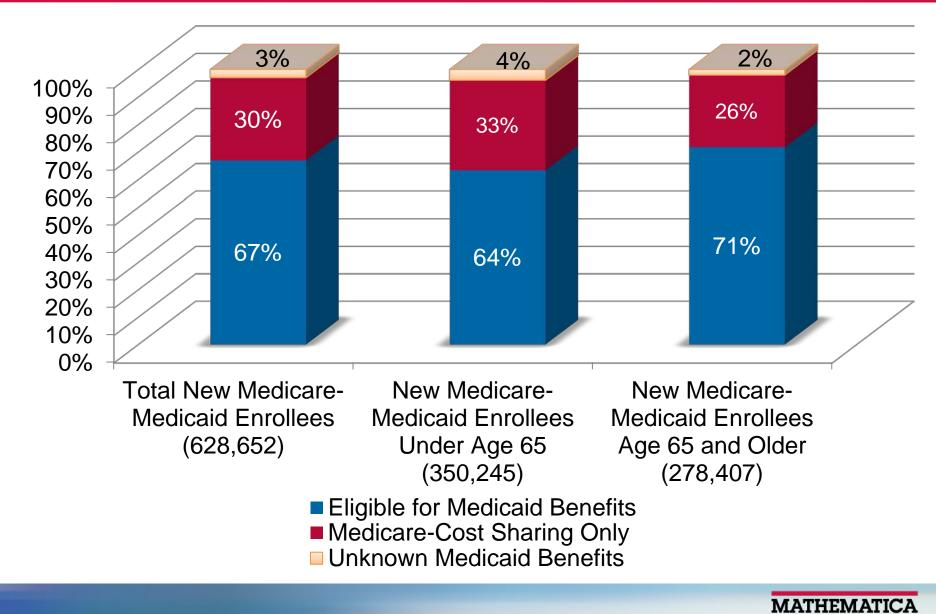


### **Majority Are Under Age 65**

#### The Percentage of New Medicare-Medicaid Enrollees Under Age 65, 2009

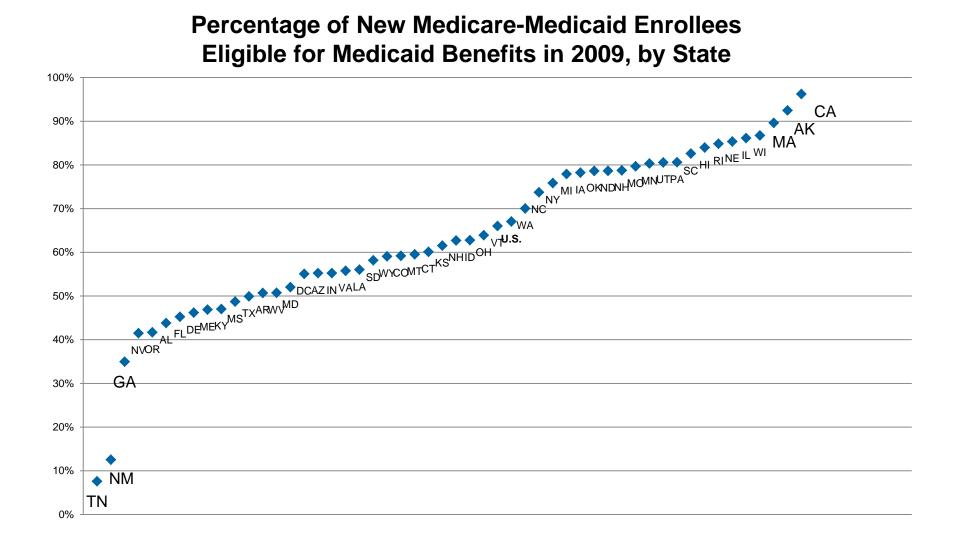


### **Most Eligible for Medicaid Benefits**



Policy Research

#### **Eligibility for Medicaid Benefits Varied by State**

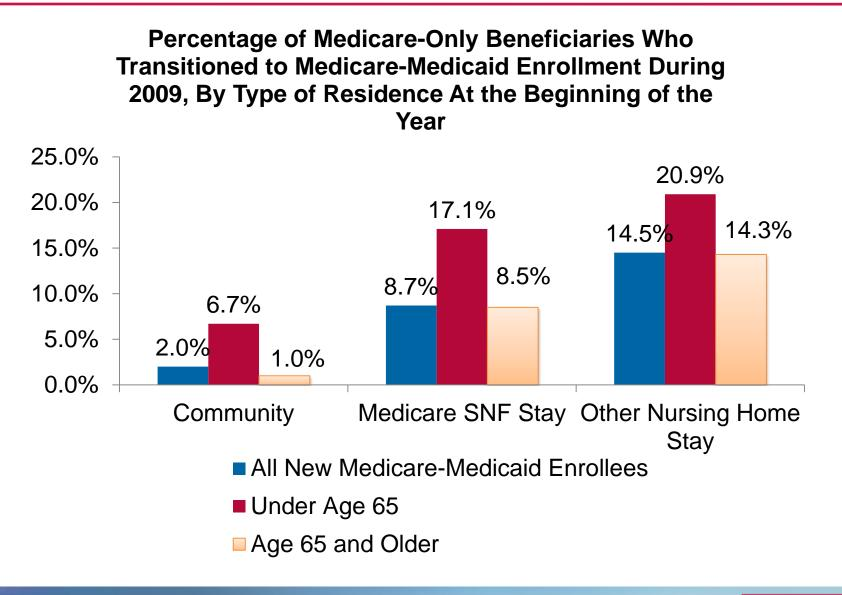




#### Common Pathways to Medicare-Medicaid Enrollment



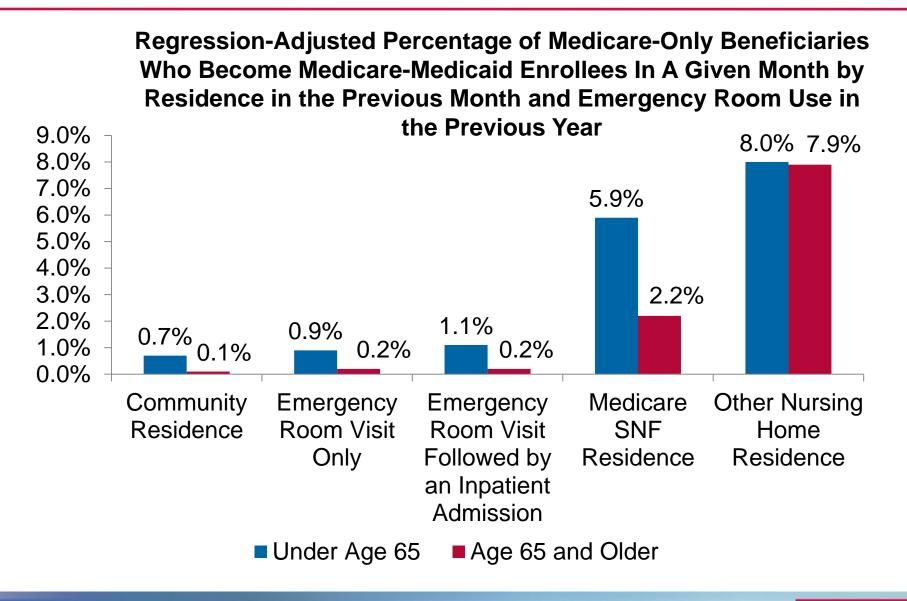
# **Nursing Home Care**



## **Community Based Long-Term Care**

Percentage of New Medicare-Medicaid Enrollees Eligible for Medicaid Benefits Who Lived in the Community and Used **HCBS Immediately After Enrollment in Medicaid** 25.0% 21.6% 20.0% 14.6% 15.0% 11.3% 10.0% 5.0% 0.0% All New Medicare-Medicare-Medicaid Medicare-Medicaid Medicaid Enrollees Enrollees Under Age 65 Enrollees Age 65 and (266, 796)(182, 158)Older (84,638)

#### **Preliminary Regression Results – Predicted Means**



Important State Characteristics–Preliminary Results

# Under age 65

- Percentage of the state population age 65 and older (+)
- -Number who self direct services (+)

#### Age 65 and Older

- Supply of home health and personal care aides (+)
- Caregiver usually or always received needed social and emotional support (-)

## **Key Results**

- Most new Medicare-Medicaid enrollees are young, community dwelling beneficiaries
- Nursing home use and emergency room visits are important predictors
- Availability of some non-clinical supports matter



## Implications

- Care coordination programs for those with disabling conditions may help, if they focus on:
  - Addressing factors that lead to nursing home stays
  - -Supporting self management among younger beneficiaries
  - Helping caregivers

## Implications

- Care coordination programs for this population will need to be flexible and person centered
  - Mental illness and behavioral issues
  - Physical impairments
  - Cognitive impairments

#### **For More Information**

#### Please contact:

- -Carol Irvin
  - cirvin@mathematica-mpr.com
- -Rosemary Borck
  - rborck@mathematica-mpr.com
- -Wilfredo Lim
  - wlim@mathematica-mpr.com

